Herrenknecht shaft sinking solution

VSM advantages

- > **Reliable:** planning reliability thanks to continuous performance even in difficult ground conditions
- Accurate: high accuracy of shaft dimensions and verticality due to constant monitoring of the excavation and sinking process
- > Efficient: low wall thickness means less soil excavation and less concrete consumption, no groundwater lowering or ground treatment necessary
- **> Quick:** simultaneous excavation and installation of final lining on the surface
- **> Safe:** no personnel in the shaft and less working activities on site during sinking of the shaft
- **> Flexible:** flexible arrangement due to modular equipment enables use even under tight inner-city space conditions

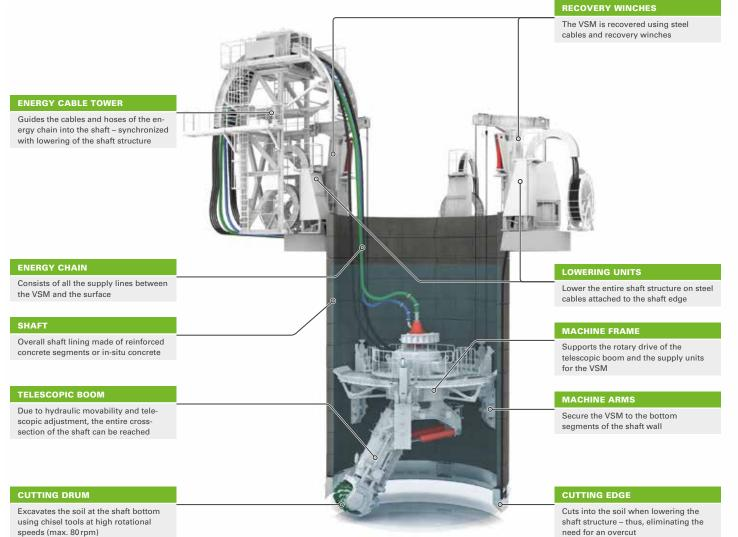






50% FASTER CONSTRUCTION TIME Compared to conventional methods

Functional principle



Herrenknecht

A world leader in groundbreaking tunnelling technology

Herrenknecht is a professionally positioned and internationally oriented family enterprise. Herrenknecht delivers cutting-edge tunnel boring machines for all ground conditions and in all diameters – ranging from 0.10 to 19 meters. Under the umbrella of the Herrenknecht Group, a team of innovative specialists has formed to provide integrated solutions around mechanized tunnel construction with project-specific additional equipment and services. Herrenknecht also manufactures state-of-the-art equipment for vertical and inclined drilling.

Pioneering technology by Herrenknecht is always involved when paving the way for the future underground – whether for tunnelling, mining or exploration. Herrenknecht ensures safe and fast progress when constructing modern infrastructures in all areas of application. Exactly where they are needed.





Headquarters in Germany, active worldwide. With more than 6,200 project references, we are a technology leader all around the globe.



PIONEERING UNDERGROUND TECHNOLOGIES

VERTICAL SHAFT SINKING MACHINES

Shaft sinking for all ground conditions



HERRENKNECHT AG

77963 Schwanau Germany Phone +49 7824 302-0 pr@herrenknecht.com www.herrenknecht.com

All rights reserved. Any information contained herein is for informational purposes only. Subject to change without notice. We are not responsible for typographical errors. All dimensions and data refer to customizable basic product features.



Herrenknecht VSM

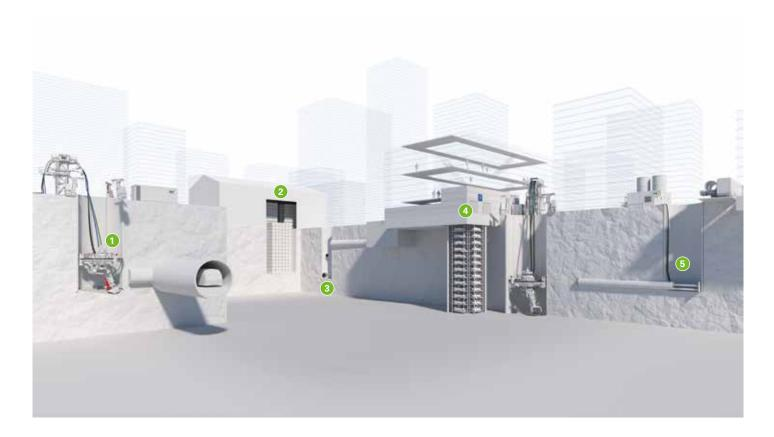
Mechanized shaft sinking in inner-city conditions

VSM technology shows its strengths particularly below ground- ed parking solutions, in so-called U-Park systems. water and can be used in all ground conditions, with compressive The VSM technology has been in operation in countless projects strengths of up to 140 megapascal.

diameters ranging from 4.5 to 18 meters, these shafts can serve considering the VSM technology for the mechanized construction as launch and reception shafts for tunnelling operations, as access of deep shafts and pre-shafts for the exploration of deposits.

Herrenknecht's Vertical Shaft Sinking Machine (VSM) has been and ventilation shafts for traffic tunnels, or as service and access designed with a flexible and compact jobsite set-up for the reliable points for all kinds of underground structures. Furthermore, deep construction of vertical shafts in confined space conditions. The shafts can be used for underground storage facilities and automat-

worldwide, covering the overall range of inner-city applications. Shaft sinking with VSM has a wide range of applications. With Another focus of VSM is the mining industry, which is increasingly

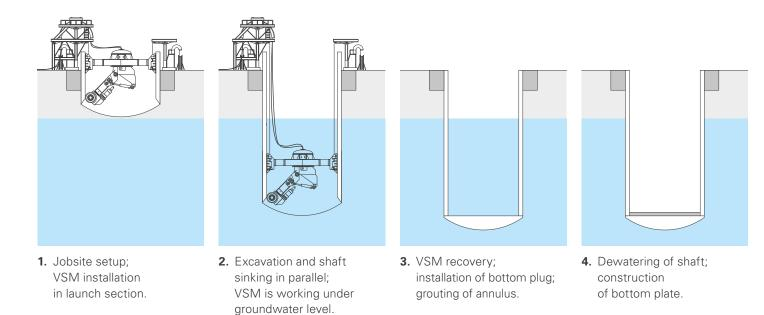


Application fields

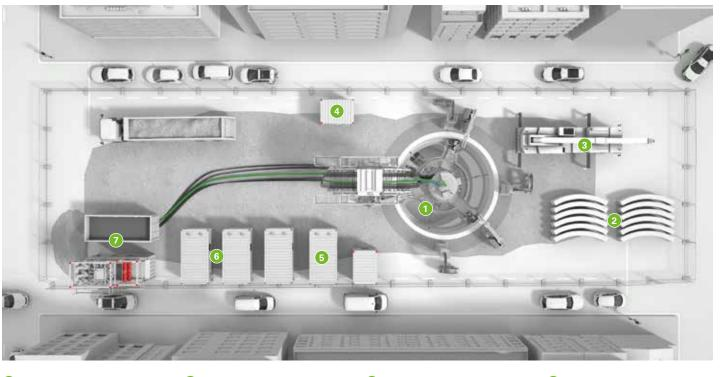
- 1 Metro ventilation and emergency shafts
- 2 Storage shafts
- 3 Sewage collector shafts

- 4 U-Park® systems
- 5 Tunnelling shafts

The entire vertical shaft sinking process



Flexible jobsite setup of VSM equipment




1 VSM machinery

- 2 Segment stock
- 3 Mobile crane
- 4 Control container
- 5 VSM power supply 6 Jobsite container
- 7 Separation plant

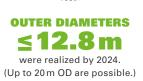
Technical specifications

	VSM9000	VSM12000	VSM15000	VSM18000
Diameter range (shaft ID in mm)	4,500-9,000	7,000 – 12,000	10,000-15,000	13,000-18,000
Max. cutting diameter	Ø 10.3 m	Ø 13.3 m	Ø 16.3 m	Ø 20.3 m
Excavation	partial-face or full-face excavation	partial-face or full-face excavation	partial-face excavation	partial-face excavation
Ground conditions	all kinds of ground conditions/mixed soil			
Rock strengths	≤ 140 MPa	≤ 140 MPa	≤ 140 MPa	≤ 140 MPa
Groundwater	with groundwater or without groundwater			
Shaft depth	≤ 450 m/50 bar	≤ 450 m/50 bar	≤ 450 m/50 bar	≤ 450 m/50 bar
Shaft lining	segments (concete, steel) or in-situ			
Removal of excavated material				
) hydraulic (slurry)	x	x	X	x
> pneumatic	_	x	X	x
) without	-	Х	х	х
Min. required jobsite area	≥ 600 m ²	≥ 800 m²	≥ 1,200 m ²	≥ 3,000 m²
Installed power	891 kW	891 kW	968 kW	1,638 kW
Cutting drum				
> torque	80 kNm	80 kNm	80 kNm	300 kNm
> speed	0U/min-60U/min	0U/min-60U/min	0U/min-60U/min	0 U/min-60 U/min
) tools	96	96	96	193
Slurry circuit	400 m³/h	400 m³/h	400 m³/h	800 m³/h
Machine weight	68t	75t	85t	195t

VSM project references overview









DEPTHS

